

ITA246-GC-20C | DATASHEET

Area scan camera 24.55MP, Sony IMX540, CMOS Global shutter, 1.2", Color, 1 GigE, POE, C mount











KEY ADVANTAGES

MADE IN ITALY

Cameras designed and manufactured in Italy by Opto Engineering.

TOP QUALITY SERVICE

5 years warranty.

HIGH ROBUSTNESS

Aluminum body & steel lens mount, shock & vibration certified, wide temperature range.

MAXIMUM CONNECTIVITY

Isolated PoE supply, broad range of I/Os, serial communication.

HIGH PROCESSING CAPABILITY

Large on-board image buffer, large FPGA.

EXCELLENT QUALITY/PRICE RATIO

The ITALA-G series is a series of GigE Vision industrial cameras designed and manufactured in Italy by Opto Engineering®.

KEY FEATURES





CEFE UK NOHS REACH















1 GIGE

12-24 VOLT POWER OVER 12-BIT DEPTH **ETHERNET**

BURST

FAST TRIGGER MODE

DUAL **EXPOSURE**

SEQUENCER

PRECISION TIME **PROTOCOL**



















SCHEDULED **ACTION** COMMAND

REGION OF INTEREST

BINNING AND

DECIMATION

CHUNK DATA AUTO WHITE

BALANCE

COLOR OPTO **CORRECTION ISOLATED I/O MATRIX**

ENCODER

DUAL SERIAL INTERFACE



MODBUS



API C



API C++



API C#



WINDOWS



LINUX



SPECIFICATIONS

_	_		
Sensor	Sn	aciti/	"ation
3611301	201		.acioii

Megapixel		24.55	
Resolution		5328 x 4608	
Sensor format		1.2"	
Sensor diagonal	(mm)	19.3	
Pixel size	(µm)	2.74	
Sensor model		IMX540	
Sensor type		CMOS	
Shutter		Global	
Chroma		Color	

Connectivity		
Data connector		RJ45
Data interface		1 GigE
I/O connector		12-pin Hirose
I/O interface		2x opto-isolated input 4x opto-isolated output
Serial interface		RS232, RS485
Liquid lens controller		no
Enconder interface		yes, incremental
Power supply	(V)	12-24, PoE (IEEE 802.3af class 2)
Max power consumption ²	(W)	4.3

Camera Specification

Filter		IR cut
Frame rate ¹	(fps)	4.8
Frame rate burst	(fps)	9.1
Exposure time		2.46 µs - 10 s
ADC resolution	(bit)	10/12
Dynamic range	(dB)	70.6
Gain range	(dB)	0-48
SNR	(dB)	39.7752832759764
Image buffer	(MB)	384
Image processing		Binning, decimation, ROI, gamma, black level, LUT, defective pixel correction, white balance, color corection matrix
Pixel formats		Mono 8/10/12, RGB8, Bayer GR 8/10p/10Packed/12p/12Packed, YUV 422Packed
Chunk data		yes
User sets		3
Timers/Counters		2/4
Synchronization		Free run, software trigger, hardware trigger, PTP (IEEE 1588)

Compliance

	GigE Vision 2.2, GenlCam, GenTL
	ITALA View or other GigE Vision 2.x software
	64-bit Windows 10/11
	Ubuntu 18.04/20.04/22.04
	EN 60068-2-27
	EN 60068-2-6
	EN 60068-2-64
(years)	5
	(years)

Mechanical Specifications

Mount		С	
Dimensions	(mm)	40.5 x 40.5 x 51.2	
Clamping system		16x M3 threaded holes (on all sides)	
Mass	(g)	142	

Environment

Operating temperature ³	(°C)	-25 - +65
Storage temperature ⁴	(°C)	-10 - +60
Operating relative humidity	(%)	20-80, non condensing
IP rating		IP30

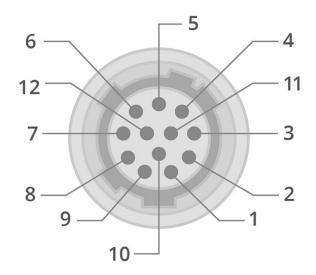
- ¹ Color-model's fps are calculated using BayerRG8 pixel format
- ² Measured with 24V power supply
- ³ Case temperature, measured on the front part of the camera body

⁴ Ambient temperature

All product specifications and data are subject to change without notice to improve reliability, functionality, design or other. Photos and pictures are for illustration purposes only. Data are reported by design, actual lens performance may vary due to manufacturing tolerances.

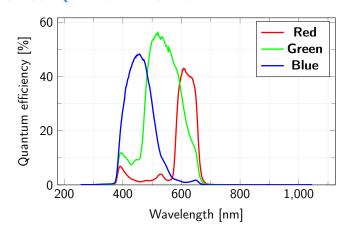


HIROSE PINOUT

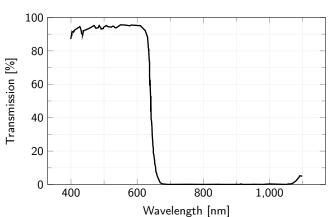


Pin	Signal		
1	GND		
2	+VIN		
3	Opto OUT 3		
4	Opto IN 0		
5	Opto OUT 2		
6	Opto OUT 0		
7	Opto REF GND		
8	RS232 RX		
9	RS232 TX		
10	Opto REF V+		
11	Opto IN 1		
12	Opto OUT 1		

SENSOR QUANTUM EFFICIENCY



FILTERS TRANSMISSION



RECOMMENDED ACCESSORIES

 $\mbox{\sc Opto-Engineering} \mbox{\sc Bounds}$ suggests the following accessories to power the camera:

- CBETH003, Ethernet cable, CAT6, industrial level, high flexible cable with screw, 5 m
- **CBGPIO001**, I/O cable, side 1 HIROSE 12 pin, side 2 cable end, 3 m
- **RT-POE15M-1AFE-R**, 15.4W Single Port Power-over-Ethernet IEEE802.3af Power Injector

COMPATIBLE PRODUCTS

Full list of compatible products available here.



A wide selection of innovative machine vision components.